EUROPEAN EXCHANGE EXCHANGE REPORT





NTRODUCTION 1
FULL MEMBERS 2
ATHENS STOCK EXCHANGE 3
BME
BÖRSE STUTTGART
BUCHAREST STOCK EXCHANGE 6
BUDAPEST STOCK EXCHANGE 7
BULGARIAN STOCK EXCHANGE 8
CYPRUS STOCK EXCHANGE 9
DEUTSCHE BÖRSE
EURONEXT
ICE FUTURES EUROPE 12
LUXEMBOURG STOCK EXCHANGE
MALTA STOCK EXCHANGE
NASDAQ NORDIC 15
PRAGUE STOCK EXCHANGE
SIX SWISS EXCHANGE
VIENNA STOCK EXCHANGE 18
WARSAW STOCK EXCHANGE 19
ZAGREB STOCK EXCHANGE 20
AFFILIATE MEMBER
TEL AVIV STOCK EXCHANGE 22







INTRODUCTION

The European Exchange Report (EER) is a direct source of integrated information on Europe's exchange industry. The report includes a one-page statement on the financial and trading figures of each FESE member.

The EER is based on information gathered by the FESE Economics and Statistics Committee in cooperation with the finance and data team of each member.



FULL MEMBERS

Athens Stock Exchange

lame	Athens Stock Exchange	Туре	Joint-stock company For profit
ddress	110 Athinon Ave. Athens 104 42	Listing venue	Athens Stock Exchange
hone	+30 210 3366 800		Actions beoon Exchange
ax	+30 210 3366 607	Sectors	Equity markets
mail	NMDIAD-ALL@athexgroup.gr		Derivatives markets
Vebsite	www.athexgroup.gr		Fixed income markets
			CCPs
'ear established	1876		CSDs
'ear of current legal status	2000		IT infrastructure and software
			Other
Country of incorporation	Greece		
Country of markets managed	Greece	Number of employees	254

TRADING FIGURES 2023

	EQUITY		SECURITISED DERIVATIVES		ETFs		INVESTMENT FUNDS		
	Electronic	Off-Electronic	Reporting	Electronic	Off-Electronic	Electronic	Off-Electronic	Electronic	Off-Electronic
	Order Book	Order Book	Transactions	Order Book	Order Book	Order Book	Order Book	Order Book	Order Book
Turnover (EUR m)	22,896	4,437	31,771	C	0	18	0	5	0
Trades	7,743,627	3,415	79,332	C	0	2,095	0	7,319	0
Market capitalisation (EUR m)		73,673			-		-	:	23
Total listings		156			0		1		1
New listings		6			0		0		0
Investment flows (EUR m)		1,597							

	FIXED INCOME		
	Electronic Order Book	Off-Electronic Order Book	
Turnover (EUR m)	223	12	
Trades	41,306	13	
Total listings	7	0	
New listings	2		
Money raised (EUR m)	100		

Revenues Costs EBITDA EBIT Net income Main financial results (EUR m)

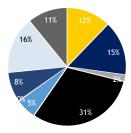
47.1 28.1 19.0 15.2 13.0 Notional turnover (EUR m) Contracts traded

	DERIV	ATIVES	
Stock/Index	Bond Options	Commodity	Foreign
Options and	and Futures	Derivatives	Exchange
Futures	and rucules	Derivatives	Derivatives
6,059	11	11	11
10,544,891	//	11	11

FINANCIAL FIGURES 2023

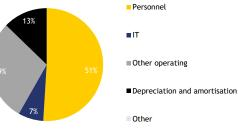


REVENUES BREAKDOWN



- Listing (admissions and ongoing)
- Cash trading
- Derivatives trading
- Clearing
- Settlement
- Custody and banking
- Information products
- IT services
- Other

COSTS BREAKDOWN





BME

Name	BME	Туре	Joint-stock company For profit
Address	Plaza de la Lealtad, 1. Madrid - 28014	Listing venue	Not listed
Phone	91 5891120 /1006		
Fax		Sectors	Equity markets
Email	jgarrido@grupobme.es ; dgarcia@grupobme.es		Derivatives markets
Website	www.bolsasymercados.es		Fixed income markets
			CCPs
Year established	1831		CSDs
Year of current legal status	2003		IT infrastructure and software
			Other
Country of incorporation	Spain		
Country of markets managed	Spain	Number of employees	946

TRADING FIGURES 2023

	EQUITY		SECURITISED DERIVATIVES		ETFs		INVESTMENT FUNDS		
	Electronic Order Book	Off-Electronic Order Book	Reporting Transactions	Electronic Order Book	Off-Electronic Order Book	Electronic Order Book	Off-Electronic Order Book	Electronic Order Book	Off-Electronic Order Book
Turnover (EUR m)	292,025	7,511	0	343	0	1,280	0	0	0
Trades	28,442,956	34,281	0	0	11	0	0	0	0
Market capitalisation (EUR m)		697,235					-	14,	,345
Total Listings		284		2,6	534		5	4	55
New listings		26		6,6	534		D		0
Investment flows (EUR m)		5,476							

	Electronic Order Book
Turnover (EUR m)	184,014
Trades	31,644
Total Listings	2,26
New listings	0
Money raised (EUR m)	420,1

FIXED INCOME						
Electronic Off-Electroni Order Book Order Book						
184,014	5,463,453					
31,644	536,171					
2,2	2,263					
0						
420,	157					

Main financial

results (EUR m)

303.4

163.3

140.1

102.0 76.1

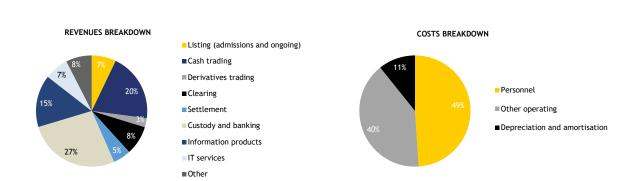
Notional turnover (EUR m)
Contracts traded

DERIVATIVES						
Stock/Index	Bond Options	Commodity	Foreign			
Options and	and Futures	Derivatives	Exchange			
Futures	and Futures	Derivatives	Derivatives			
456,235	11	11	50			
29,883,289	11	11	5,299			

FINANCIAL FIGURES 2023







Footnotes:

Financial figures are in compliance with IFRS. BME is part of SIX Group since 2020. The information presented in 2021 and 2022 is based on the new business unit organisation of the Group.



Bucharest Stock Exchange

Name	Bucharest Stock Exchange	Туре	Joint-stock company For profit
Address Phone	4-8 Nicolae Titulescu Avenue, 1st floor, East Wing, district 1, Ame 0040 21 307 95 00	ri Listing venue	Bucharest Stock Exchange
Fax Email Website Year established	0040 21 307 95 19 <u>bvb@vb.ro</u> <u>www.bvb.ro</u> 1995	Sectors	Equity markets Fixed income markets CCPs CSDs Other
Year of current legal status Country of incorporation Country of markets managed	2005 Romania Romania	Number of employees	IT infrastructure and software

TRADING FIGURES 2023

	EQUITY		SECURITISED DERIVATIVES		ETFs		INVESTMENT FUNDS		
	Electronic	Off-Electronic	Reporting	Electronic	Off-Electronic	Electronic	Off-Electronic	Electronic	Off-Electronic
	Order Book	Order Book	Transactions	Order Book	Order Book	Order Book	Order Book	Order Book	Order Book
Turnover (EUR m)	2,900	102	1,604	124	0	21	0	0	0
Trades	1,406,205	154	4,911	133,229	0	75,366	0	181	0
Market capitalisation (EUR m)		43,327			-		-	1	11
Total listings		85		2	22		2		2
New listings		3		1	02		1		0
Investment flows (EUR m)		n/a							

FIXED INCOME		
Electronic Order Book	Off-Electronic Order Book	
127	12	
43,207	10	
2	2	
0		
()	
	Electronic Order Book 127	

Notional turnover (EUR m)
Contracts traded

DERIVATIVES								
tock/Index Options and Futures	Bond Options and Futures	Commodity Derivatives	Foreign Exchange Derivatives					
11	11	11	11					
11	11	17	11					

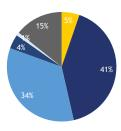
FINANCIAL FIGURES 2023







REVENUES BREAKDOWN



Listing (admissions and ongoing)

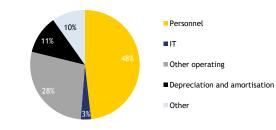
■Cash trading

Settlement

Information products

IT services

■ Other



COSTS BREAKDOWN

Footnotes:



Börse Stuttgart

Name	Boerse Stuttgart GmbH	Туре	Association For profit		
Address Phone	Börsenstrasse 4 +49 (0) 711 222 985 0	Listing venue	Not listed		
Fax Email Website	info@boerse-stuttgart.de www.boerse-stuttgart.de	Sectors	Equity markets Derivatives markets Fixed income markets		
Year established Year of current legal status	1861 2015		Other		
Country of incorporation Country of markets managed	Germany Germany, Sweden, Switzerland	Number of employees	233		
TRADING FIGURES 2023					

	EQUITY		SECURITISED DERIVATIVES		ETFs		INVESTMENT FUNDS		
	Electronic	Off-Electronic	Reporting	Electronic	Off-Electronic	Electronic	Off-Electronic	Electronic	Off-Electronic
	Order Book	Order Book	Transactions	Order Book	Order Book	Order Book	Order Book	Order Book	Order Book
Turnover (EUR m)	15,469	11	//	45,648	0	12,739	11	1,431	0
Trades	1,676,331	11	11	7,866,765	0	307,338	11	69,443	0
Market capitalisation (EUR m)		n/a			-		-	n	/a
Total listings		n/a		2,10	6,664	4,	086	3,4	416
New listings		0		5,54	0,708	4	51		0
Investment flows (EUR m)		n/a							

	FIXED INCOME		
	Electronic Order Book	Off-Electronic Order Book	
Turnover (EUR m)	18,802	0	
Trades	290,914	0	
Total listings	32,257		
New listings	0		
Money raised (EUR m)	0		

Main financial results (EUR m)

182.6 164.8

15.7

12.4

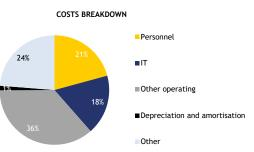
Notional turnover	(EUR	m)
Contracts traded		

	DERIVATIVES							
ſ	Stock/Index	Dand Ontings	Commodites	Foreign				
	Options and Futures	Bond Options and Futures	Commodity Derivatives	Exchange Derivatives				
ſ	11	11	11	//				
	11	11	11	11				

FINANCIAL FIGURES 2023







Footnotes:

Revenues

EBIT Net income

Costs EBITDA

Financial figures are in compliance with German HGB.

In the financial year 2021, in accordance with the demerger agreement, the digital division of the Stuttgart Stock Exchange Group, consisting of Boerse Stuttgart Digital Exchange GmbH and Boerse Stuttgart Digital Ventures GmbH with its subsidiaries Sowa Labs GmbH and blocknox GmbH, was transferred from Boerse Stuttgart GmbH to Boerse Stuttgart Digital Holding and is now no longer part of the Boerse-Stuttgart GmbH Group.



Budapest Stock Exchange

Name	Budapest Stock Exchange	Туре	Joint-stock company For profit
Address Phone	Krisztina körút 55., Budapest, 1013 Hungary +36 20 429 6702	Listing venue	Budapest Stock Exchange
Fax Email	+36 1 429 6800 info@bse.hu	Sectors	Equity markets Derivatives markets
Website	www.bse.hu		Fixed income markets CCPs
Year established	1990		CSDs
Year of current legal status	2002		IT infrastructure and software
Country of incorporation	Hungary		
Country of markets managed	Hungary	Number of employees	62

TRADING FIGURES 2023

	EQUITY		SECURITISED DERIVATIVES		ETFs		INVESTMENT FUNDS		
	Electronic	Off-Electronic	Reporting	Electronic	Off-Electronic	Electronic	Off-Electronic	Electronic	Off-Electronic
	Order Book	Order Book	Transactions	Order Book	Order Book	Order Book	Order Book	Order Book	Order Book
Turnover (EUR m)	6,292	. 221	161	173	11	2	0	2	0
Trades	1,463,164	29	33	162,188	11	832	0	1,240	0
Market capitalisation (EUR m)		35,242			-		-	1	11
Total listings		67		2	46		1	1	10
New listings		7		1	73		0		4
Investment flows (EUR m)		265							

	FIXED INCOME		
	Electronic Order Book	Off-Electronic Order Book	
Turnover (EUR m)	1	0	
Trades	75	0	
Total listings	378		
New listings	118		
Money raised (EUR m)	6,634		

Notional turnover	(EUR m)
Contracts traded	

DERIVATIVES									
Stock/Index	Pand Ontions	Commodity	Foreign						
Options and Futures	Bond Options and Futures	Derivatives	Exchange Derivatives						
402	11	14	4,580						
154,731	11	811	4,537,021						

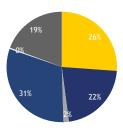
FINANCIAL FIGURES 2023





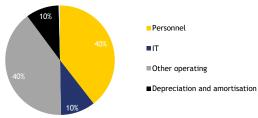






- Listing (admissions and ongoing)
- ■Cash trading
- Derivatives trading
- Information products
- IT services
- ■Other





Footnotes:

Financial figures are in compliance with Hungarian GAAP. 2022 and 2023 financial figures are in compliance with IFRS.



ame Bulgarian Stock E ddress 6 Tri ushi Str 00359 2 937 09 34 XX mail bse@bse-sofia.bg www.bse-sofia.bg www.bse-sofia.bg bar of current legal status 1991 pountry of incorporation Bulgaria buntry of markets managed Bulgaria Bulgaria Bulgaria Bulgaria Bulgaria Bulgaria	-	Type Listing v Sectors Number NG FIGURES 2023 SECURITISED DERIVAT	enue of employees	Joint-stock comp For profit Bulgarian Stock E Equity markets Fixed income man IT infrastructure Other 58	rkets	
AX mail bse@bse-sofia.bg ebsite www.bse-sofia.bg www.bse-sofia.bg www.bse-sofia.bg www.bse-sofia.bg www.bse-sofia.bg www.bse-sofia.bg www.bse-sofia.bg www.bse-sofia.bg www.bse-sofia.bg Bulgaria	TRADI EQUITY Off-Electronic Reporting Order Book Transactions	Number NG FIGURES 2023	of employees	Fixed income mai IT infrastructure Other		
ebsite www.bse-sofia.br ear established 1991 1991 bountry of incorporation Bulgaria bountry of markets managed Bulgaria urnover (EUR m) rades arket capitalisation (EUR m) bal listings	TRADI EQUITY Off-Electronic Reporting Order Book Transactions	NG FIGURES 2023	of employees	IT infrastructure Other		
ear of current legal status 1991 buntry of incorporation Bulgaria Bulga Bulgaria Bulgaria Bulgaria Bulgaria Bulgaria Bu	EQUITY Off-Electronic Reporting Order Book Transactions	NG FIGURES 2023	of employees			
urnover (EUR m) ardes arket capitalisation (EUR m) otal listings	EQUITY Off-Electronic Reporting Order Book Transactions	NG FIGURES 2023	of employees	58		
urnover (EUR m) 296 rades 68,087 arket capitalisation (EUR m) tal listings ew listings	EQUITY Off-Electronic Reporting Order Book Transactions					
urnover (EUR m) 296 rades 68,087 arket capitalisation (EUR m) tal listings ew listings	Off-Electronic Reporting Order Book Transactions					
urnover (EUR m) 296 rades 68,087 arket capitalisation (EUR m) tal listings ew listings	Order Book Transactions			TFs		NT FUNDS
ades 68,087 arket capitalisation (EUR m) otal listings ew listings		Electronic Off-Elec Order Book Order	Book Order Book	Off-Electronic Order Book	Electronic Order Book	Off-Electroni Order Book
otal listings ew listings	// //	18 1,690	// 562	11	7	/
	7,926 253	- 5		- 26	!	9 5
	6 137	2		0)
FIXED I			Stock/Index	DERIVA		Foreign
Electronic Order Book	Off-Electronic Order Book		Options and Futures	Bond Options and Futures	Commodity Derivatives	Exchange Derivatives
rades 320		Notional turnover (EUR n Contracts traded				/
otal listings 11 ew listings 20	1					
oney raised (EUR m) 26						
	FINANC	CIAL FIGURES 2023				
Main financial results (EUR m)		10	MAIN FI	ANCIAL RESULTS		
evenues 9.3 osts 5.9		8			1 a 1	
BITDA 7.6 BIT 7.2		5 ⁶				
et income 6.4		6 EUK million 2		La la l		
		D 2				
		0	2015 2016 2017	2018 2019	2020 2021	2022 2023
		-2	Revenue	s ■Costs ■EBITD	DA	
REVENUES BREAKDOWN			COST	S BREAKDOWN		
ALYLINULS DILARDOWN	Listing (admissions and or	ngoing)	COST	JALANDUWN		
21% 8% 6%	■ Cash trading		7% 3%	<u> </u>	Personnel	
0%	■ Information products			36%	Other operating	3
	Electricity trading fees				Depreciation a	nd amortisatior
59%			54%		Other	
	Other					



Cyprus Stock Exchange

Name	Cyprus Stock Exchange	Туре	Public sector entity
Address	P.O. BOX 25427 1309 NICOSIA	Listing venue	Not for profit Not listed
Phone	00357-22712300		
Fax	00357-22570308	Sectors	Equity markets
Email	info@cse.com.cy		Fixed income markets
Website	www.cse.com.cy		CSDs
			IT infrastructure and software
Year established	1993		
Year of current legal status	1996		
Country of incorporation	Cyprus		
Country of markets managed	Cyprus	Number of employees	60
country of markets managed	Cyprus	Number of employees	
		TRADING FIGURES 2023	
	FOUITY		

		EQUITY		SECURITISED	DERIVATIVES	ET	[Fs	INVESTME	NT FUNDS
	Electronic	Off-Electronic	Reporting	Electronic	Off-Electronic	Electronic	Off-Electronic	Electronic	Off-Electronic
	Order Book	Order Book	Transactions	Order Book	Order Book	Order Book	Order Book	Order Book	Order Book
Turnover (EUR m)	78	56	0	11	11	11	11	6	0
Trades	30,736	59	0	3,946,119	//	11	11	3,136	0
Market capitalisation (EUR m)		9,404			•		-	1	54
Total listings		107		/	/	1	'/	n	/a
New listings		0		1	/	1	1		0
Investment flows (EUR m)		0							

	FIXED I	NCOME	
	Electronic Order Book	Off-Electronic Order Book	
Turnover (EUR m)	3	5	
Trades	645	2	
Total listings	1	6	
New listings	1	2	
Money raised (EUR m)	258		

Notional turnover (EUR m)	
Contracts traded	

DERIVATIVES								
Stock/Index	Bond Options	Commodity	Foreign					
Options and	and Futures	Derivatives	Exchange					
Futures	and Futures	Derivatives	Derivatives					
11	11	11	//					
11	11	11	11					

FINANCIAL FIGURES 2023

	Main financial results (EUR m)	
Revenues	4.4	i
Costs	5.2	
EBITDA	- 0.6	
EBIT	0.8	
Net income	- 0.8	

20%





69%

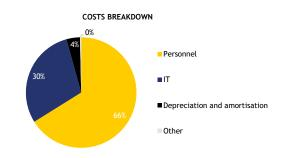


Cash trading*

Information products

IT services

■ Other



Footnotes:

*Listing includes deposits for issuers *Cash trading includes clearing & settlement fees for members Financial figures are in compliance with IFRS.



Deutsche Börse

Name	Deutsche Börse AG	Туре	Joint-stock company For profit
Address Phone	Mergenthalerallee 61, 65760 Eschborn, Germany +49-(0) 69-2 11-0	Listing venue	Frankfurt Stock Exchange
Fax Email	+49-(0) 69-2 11-1 20 05 info@deutsche-boerse.com	Sectors	Equity markets Derivatives markets
Website	www.deutsche-boerse.com		Fixed income markets CCPs
Year established	1585		CSDs
Year of current legal status	1992		IT infrastructure and software Other
Country of incorporation Country of markets managed	Germany Europe, US, Asia, Australia	Number of employees	14,502

TRADING FIGURES 2023

		EQUITY		SECURITISED	DERIVATIVES	ET	TFs	INVESTME	ENT FUNDS
	Electronic	Off-Electronic	Reporting	Electronic	Off-Electronic	Electronic	Off-Electronic	Electronic	Off-Electronic
	Order Book	Order Book	Transactions	Order Book	Order Book	Order Book	Order Book	Order Book	Order Book
Turnover (EUR m)	1,030,572	42,722	0	11,000) 0	170,333	6,833	508	766
Trades	86,349,912	1,194,034	0	1,432,282	0	10,811,478	259,258	51,787	23,119
Market capitalisation (EUR m)		1,973,316			-		-	n	/a
Total listings		433		1,43	0,198	2,	055	2,-	406
New listings		6		3,46	3,968	2	40	4	40
Investment flows (EUR m)		1,829							

FIXED INCOME				
Electronic Order Book	Off-Electronic Order Book			
8,555	841			
245,926	15,242			
35,	092			
3351				
n/a				
	Electronic Order Book 8,555 245,926 35, 33			

Main financial results (EUR m)

5,076.6

5,076.6 2,536.7 2,944.3 2,525.8 1,724.0

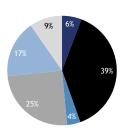
Notional turnover (EUR m)
Contracts traded

	DERIVATIVES								
	Stock/Index	Bond Options	Commodity	Foreign					
	Options and	and Futures	Derivatives	Exchange					
	Futures	una racares	Dermanies	Derivatives					
	39,162,853	93,561,676	861,431	76,094					
	1,140,508,464	771,315,934	20,562,814	1,734,211					

FINANCIAL FIGURES 2023



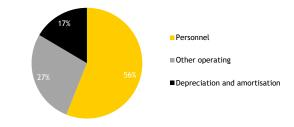
REVENUES BREAKDOWN



■Cash trading

- Derivatives trading
- Settlement
- Custody and banking
- Information products
- Other





Revenues Costs EBITDA EBIT Net income



Euronext

Euronext N.V.	Туре	Joint-stock company
Beursplein 5, 1012 JW, Amsterdam, NL 0031 207214208	Listing venue	For profit Euronext N.V.
0001 20721 1200	Sectors	Equity markets
saal@euronext.com		Derivatives markets
www.euronext.com		Fixed income markets
		CCPs
2014		CSDs
2014		IT infrastructure and software
		Other
The Netherlands		
Belgium, France, Netherlands, Portugal, United Kingdom, United States, Ireland, Sweden, Hong Kong, Norway, Italy	Number of employees	2,324
	Beursplein 5, 1012 JW, Amsterdam, NL 0031 207214208 saal@euronext.com www.euronext.com 2014 2014 The Netherlands Belgium, France, Netherlands, Portugal, United Kingdom, United	Beursplein 5, 1012 JW, Amsterdam, NL 0031 207214208 Saal@euronext.com Www.euronext.com 2014 2014 2014 The Netherlands Belgium, France, Netherlands, Portugal, United Kingdom, United Number of employees

TRADING FIGURES 2023

	EQUITY			SECURITISED DERIVATIVES ETFs		F s	INVESTMENT FUNDS		
	Electronic	Off-Electronic	Reporting	Electronic	Off-Electronic	Electronic	Off-Electronic	Electronic	Off-Electronic
	Order Book	Order Book	Transactions	Order Book	Order Book	Order Book	Order Book	Order Book	Order Book
Turnover (EUR m)	2,333,667	59,927	0	26,520	0	141,917	1,132	5,065	0
Trades	294,924,128	242,369	0	3,946,119	0	13,658,708	411	138,091	0
Market capitalisation (EUR m)		6,241,462			-		-		-
Total listings	1,924		n	/a	3,821		2,434		
New listings	64		407	,049	3	47	1	41	
Investment flows (EUR m)		22,605							

	FIXED I	NCOME			
	Electronic Order Book	Off-Electronic Order Book			
Turnover (EUR m)	256,671	165,664			
Trades	7,974,141	709,838			
Total listings	55,098 9,766 0				
New listings					
Money raised (EUR m)					

Notional turnover (EUR m) Contracts traded

	DERIVATIVES								
	Stock/Index Options and Futures	Bond Options and Futures	Commodity Derivatives	Foreign Exchange Derivatives					
1	5,012,618	11	331,662	//					
	134,733,803	11	23,129,639	11					

FINANCIAL FIGURES 2023

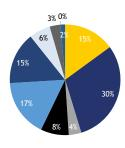


REVENUES BREAKDOWN

Main financial results (EUR m) 1,474.7 688.3

786.4

616.2 513.6

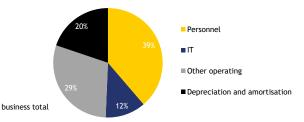


Listing (admissions and ongoing)

- Cash trading
- Derivatives trading
- Clearing
- Settlement
- Information products
- IT services
- Net treasury income through CCP business total
- rTSA revenues



COSTS BREAKDOWN



Revenues Costs EBITDA

EBIT Net Income



ICE Futures Europe

Name	ICE Futures Europe	Туре	Unlimited company For profit					
Address Phone Fax Email Website	4th Floor, Milton Gate, 60 Chiswell Street, London EC1Y 4SA 0207 429 7158 0207 638 4964 Laurence.turpin@ice.com www.theice.com	Listing venue Sectors	Derivatives markets Other					
Year established Year of current legal status	1980 2005							
Country of incorporation Country of markets managed	United Kingdom United Kingdom	Number of employees	211					
TRADING FIGURES 2023								

	EQUITY			SECURITISED	DERIVATIVES	ETFs		INVESTMENT FUNDS	
	Electronic	Off-Electronic	Reporting	Electronic	Off-Electronic	Electronic	Off-Electronic	Electronic	Off-Electronic
	Order Book	Order Book	Transactions	Order Book	Order Book	Order Book	Order Book	Order Book	Order Book
Turnover (EUR m)	11	11	//		11		11		//
Trades	11	11	11	11	11	11	11	11	//
Market capitalisation (EUR m)		11			-		-		//
Total listings		11		1	7		//		//
New listings		11		1	1		//		//
Investment flows (EUR m)		11							

	FIXED INCOME					
	Electronic Order Book	Off-Electronic Order Book				
Turnover (EUR m)	11	11				
Trades	11	11				
Total listings	11					
New listings	/	/				
Money raised (EUR m)	/	/				
	P					

Main financial results (EUR m) 363.3 147.9 217.4 215.4 170.0

Notional turnover	(EUR m))
Contracts traded		

		DERIVA	ATIVES	
	Stock/Index	Read Oations	Commodity	Foreign
	Options and	Bond Options and Futures	Derivatives	Exchange
	Futures	and rutures	Derivatives	Derivatives
	4,213,294	368,989,156	35,349,853	11
	79,688,112	418,115,000	565,039,944	11

FINANCIAL FIGURES 2023

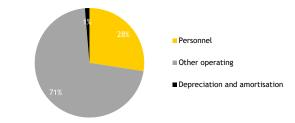






- Derivatives trading
- Information products
- Other

COSTS BREAKDOWN



Revenues Costs EBITDA EBIT Net income



Luxembourg Stock Exchange



	Electronic	Off-Electronic	Reporting	Electronic	Off-Electronic	Electronic	Off-Electronic	Electronic	Off-Electronic
	Order Book	Order Book	Transactions	Order Book	Order Book	Order Book	Order Book	Order Book	Order Book
Turnover (EUR m)	39	11	11		//	0	11	0	11
Trades	6,572	11	11	11	11	0	11	0	11
Market capitalisation (EUR m)		48,764			-		-	n	/a
Total listings		119		1	'/	1	04	3,4	145
New listings		3		1	'/		6	1	11
Investment flows (EUR m)		601							

	I IALD I	NCOME	
	Electronic Order Book	Off-Electronic Order Book	
Turnover (EUR m)	97	11	
Trades	4,835	17	
Total listings	38,	899	
New listings	13,775		
Money raised (EUR m)	1,265	5,969	

Main financial

results (EUR m)

40.8

30.8 10.0 13.7 10.6

FIXED INCOME

Notional turnover (EUR m) Contracts traded

DERIVATIVES								
Stock/Index	Foreign							
Options and	Bond Options and Futures	Commodity Derivatives	Exchange					
Futures	and Futures	Derivatives	Derivatives					
	11	11	11					
11	11	11	11					

FINANCIAL FIGURES 2023

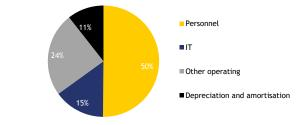




Listing (admissions and ongoing)

- ■Cash trading
- Information products
- IT services
- ■Other





Footnotes:

Revenues Costs EBITDA

EBIT Net income

Financial figures are in compliance with Luxembourg GAAP.



Malta Stock Exchange

Name	Malta Stock Exchange	Туре	Public sector entity For profit			
Address Phone	Garrison Chapel Castille Place Valetta VLT 1063 +356 21244051	Listing venue	Not listed			
Fax Email	+356 25696316 borza@borzamalta.com.mt	Sectors	Equity markets Fixed income markets			
Website	www.borzamalta.com.mt		CSDs			
Year established Year of current legal status	1990 2007					
Country of incorporation Country of markets managed	Malta Malta	Number of employees	47			

I RADING FIGURES 202.

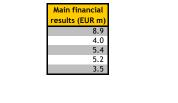
		EQUITY		SECURITISED	DERIVATIVES	E	TFs	INVESTME	ENT FUNDS
	Electronic	Off-Electronic	Reporting	Electronic	Off-Electronic	Electronic	Off-Electronic	Electronic	Off-Electronic
	Order Book	Order Book	Transactions	Order Book	Order Book	Order Book	Order Book	Order Book	Order Book
Turnover (EUR m)	58	0	0	11		3	11		11
Trades	6,555	0	0	11	' //	7	//	11	11
Market capitalisation (EUR m)		4,669			-		-	1	//
Total listings		34			//		1	,	//
New listings		1			//		0	,	//
Investment flows (EUR m)		54							

FIXED INCOME		
Electronic Order Book	Off-Electronic Order Book	
272	0	
14,871	0	
228		
132 3,808		

Notional turnover (EUR m) Contracts traded

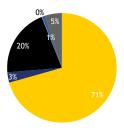
DERIVATIVES									
Stock/Index	Foreign								
Options and	Bond Options and Futures	Commodity Derivatives	Exchange						
Futures	and Futures	Derivatives	Derivatives						
11	11	11	//						
11	11	11	11						

FINANCIAL FIGURES 2023





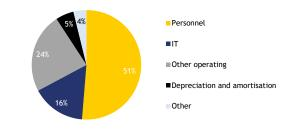
REVENUES BREAKDOWN



- Listing (admissions and ongoing)
- ■Cash trading Clearing
- Custody and banking
- Information products

■ Other

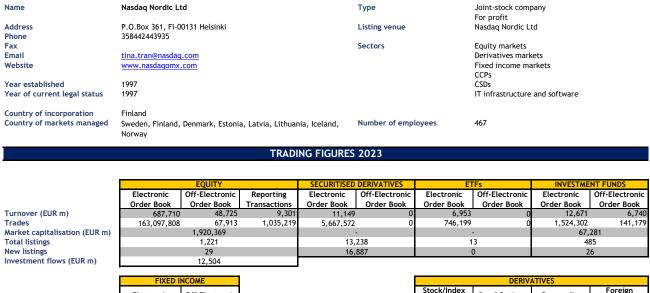
COSTS BREAKDOWN



Revenues Costs EBITDA EBIT Net income



Nasdaq Nordic



	Electronic Order Book	Off-Electronic Order Book	
Turnover (EUR m)	34,967	7,575	
Trades	76,850	8,181	
Total listings	5,700		
New listings	1,420		
Money raised (EUR m)	70,204		

Revenues

Costs

EBIT Net income

EBITDA

Main financial

esults (EUR m

356.0 148.5

210.1

166.0

Notional turnover (EUR m)
Contracts traded

DERIVATIVES								
Stock/Index	Read Ontions	Commonditus	Foreign					
Options and Futures	Bond Options and Futures	Commodity Derivatives	Exchange Derivatives					
794,366	900,883	11	n/a					
60,888,010	10,318,167	11	n/a					

FINANCIAL FIGURES 2023



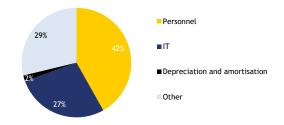
T INANCIAL TROOKES 2025



Information products

Other

COSTS BREAKDOWN



FESE

15

Prague Stock Exchange

Name	Prague Stock Exchange	Туре	Joint-stock company For profit
Address Phone	Rybná 14, 110 05, Prague 1, Czech Republic +420 221 832 821	Listing venue	Not listed
Fax Email Website Year established	stembera@pse.cz; fodorova@pse.cz www.pse.cz 1993	Sectors	Equity markets Derivatives markets Fixed income markets CCPs CSDs
Year of current legal status Country of incorporation	1993 Czech Republic		
Country of markets managed	Czech Republic	Number of employees	77

TRADING FIGURES 2023

		EQUITY		SECURITISED	DERIVATIVES	E	TFs	INVESTME	NT FUNDS
	Electronic	Off-Electronic	Reporting	Electronic	Off-Electronic	Electronic	Off-Electronic	Electronic	Off-Electronic
	Order Book	Order Book	Transactions	Order Book	Order Book	Order Book	Order Book	Order Book	Order Book
Turnover (EUR m)	5,176	i //	//	13	//	0	11	312	11
Trades	834,647	' //	11	5,424	//	0		3,101	11
Market capitalisation (EUR m)		31,335			-		-	3,3	387
Total listings		30		1	04		0	3	19
New listings		1			34		0		4
Investment flows (EUR m)		33							

	FIXED I	NCOME	
	Electronic Order Book	Off-Electronic Order Book	
Turnover (EUR m)	416	11	
Trades	6,922	11	
Total listings	126 37		
New listings			
Money raised (EUR m)	22,471		

Main financial results (EUR m)

27.8 13.5 14.8 14.2 12.5

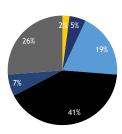
Notional turnover (EUR m) Contracts traded

	DERIV	ATIVES	
Stock/Index	Bond Options	Commodity	Foreign
Options and	and Futures	Derivatives	Exchange
Futures	and Futures	Derivatives	Derivatives
11	11	11	11
//	11	//	11

FINANCIAL FIGURES 2023



REVENUES BREAKDOWN

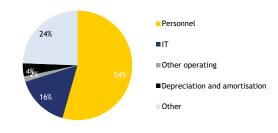


Listing	(admissions	and	ongoing)

- Cash trading
- Settlement
- Custody and banking
- Information products

Other





Revenues Costs EBITDA

EBIT Net income



SIX Swiss Exchange

Name	SIX Swiss Exchange	Туре	Joint-stock company
Address Phone	Pfingstweidstrasse, 110 41583992111	Listing venue	For profit Not listed
Fax	41584995455	Sectors	Equity markets
Email Website	<u>statistics@six-group.com</u> <u>https://www.six-group.com/</u>		Derivatives markets Fixed income markets CCPs
Year established Year of current legal status	1993 2008		CCFS CSDs IT infrastructure and software
-			Other
Country of incorporation Country of markets managed	Switzerland Switzerland	Number of employees	140
	TRADING FIGU	RES 2023	

		EQUITY		SECURITISED	DERIVATIVES	ET	Fs	INVESTME	NT FUNDS
	Electronic	Off-Electronic	Reporting	Electronic	Off-Electronic	Electronic	Off-Electronic	Electronic	Off-Electronic
	Order Book	Order Book	Transactions	Order Book	Order Book	Order Book	Order Book	Order Book	Order Book
Turnover (EUR m)	669,492	22,608	78,344	6,940	1,282	30,434	31,026	6,428	2,728
Trades	39,713,256	6,372	29,386	382,693	5,865	1,536,142	84,966	325,468	6,880
Market capitalisation (EUR m)		1,822,604					-	n.	/a
Total listings		222		56,	503	1,0	523	4	6
New listings		2		102	.512	1	83	(D
Investment flows (EUR m)		n/a							

	FIXED I	NCOME
	Electronic Order Book	Off-Electronic Order Book
Turnover (EUR m)	16,276	44,522
Trades	313,562	53,189
Listings	2,8	47
New listings	()
Money raised (EUR m)	()

Main financial

results (EUR m)

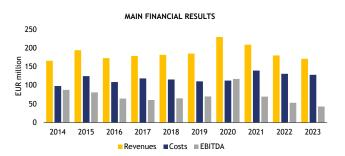
171.0 128.1

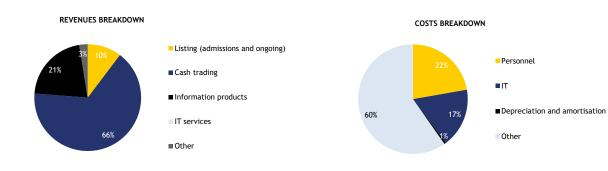
43.0 42.5

Notional turnover	(ELID m)
Notional turnover	(EUK M)
Contracts traded	

	DERIVA	ATIVES	
Stock/Index	Bond Options	Commodity	Foreign
Options and	and Futures	Derivatives	Exchange
Futures	and Futures	Derivatives	Derivatives
	11	11	n/a
11	11	11	n/a

FINANCIAL FIGURES 2023





Footnotes:

Revenues

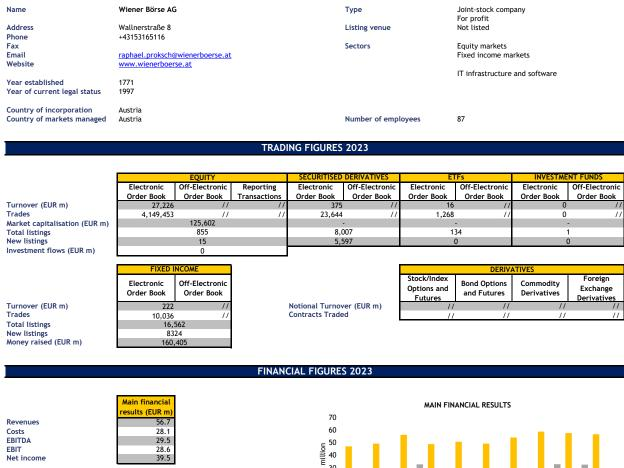
EBITDA EBIT Net income

Costs

Footnotes: Financial figures are in compliance wih IFRS. (1) Methodological change compared to previous years: The "Information Products" position includes all revenues from SIX Exfeed AG, as SIX Exfeed AG is operationally integrated into SIX Swiss Exchange AG. Until 2021 figures delivered to FESE included only part of SIX Exfeed AG revenues but did include in addition part of SIX Index AG revenues. Since end 2021, SIX Index AG is not any more operationally integrated into SIX Swiss Exchange AG. Therefore, SIX Index AG revenues are fully excluded in the reporting 2022 to FESE.



Vienna Stock Exchange

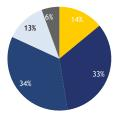




COSTS BREAKDOWN

20%

REVENUES BREAKDOWN



- Listing (admissions and ongoing)
- Cash trading
- Information products

IT services

Other

0% Personnel IT 46% Other operating Depreciation and amortisation

Other

Footnotes:

Financial figures are in compliance with Local GAAP.



Warsaw Stock Exchange

Name	Warsaw Stock Exchange	Туре	Joint-stock company For profit
Address Phone	Książeca 4, 00-498 Warszawa 48226283232	Listing venue	Warsaw Stock Exchange
Fax	48226281754	Sectors	Equity markets
Email	<u>gpw@gpw.pl</u>		Derivatives markets
Website	www.gpw.pl		Fixed income markets
			CCPs
Year established	1991		CSDs
Year of current legal status	1991		IT infrastructure and software
			Other
Country of incorporation	Poland		
Country of markets managed	Poland	Number of employees	598

TRADING FIGURES 2023

		EQUITY		SECURITISED	DERIVATIVES	E	TFs	INVESTM	ENT FUNDS
	Electronic	Off-Electronic	Reporting	Electronic	Off-Electronic	Electronic	Off-Electronic	Electronic	Off-Electronic
	Order Book	Order Book	Transactions	Order Book	Order Book	Order Book	Order Book	Order Book	Order Book
Turnover (EUR m)	61,006	2,996	0	538	0	246	0	9	0 0
Trades	35,899,860	1,398	0	300,079) 0	187,968	0	3,551	0
Market capitalisation (EUR m)		191,453			-		-	3	803
Total listings		788		2,	799		11		28
New listings		24		1,	907		0		2
Investment flows (EUR m)		733							

	FIXED I	NCOME
	Electronic Order Book	Off-Electronic Order Book
Turnover (EUR m)	1,256	39
Trades	123,631	74
Total listings	63	80
New listings	16	58
Money raised (EUR m)	()

Notional turnover (EUR m) Contracts traded

	DERIVA	ATIVES	
Stock/Index	Danal Ontriana	Commodity	Foreign
Options and Futures	Bond Options and Futures	Derivatives	Exchange Derivatives
80,857	n/a	11	4,123
10,310,760	n/a	11	4,366,837

FINANCIAL FIGURES 2023



COSTS BREAKDOWN

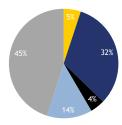


Main financial results (EUR m)

99.3 71.1

35.3 28.2 34.7

REVENUES BREAKDOWN



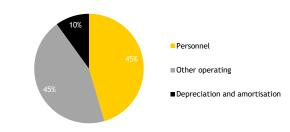
Listing (admissions and ongoing)

■Cash trading

Derivatives trading

Information products

■Other



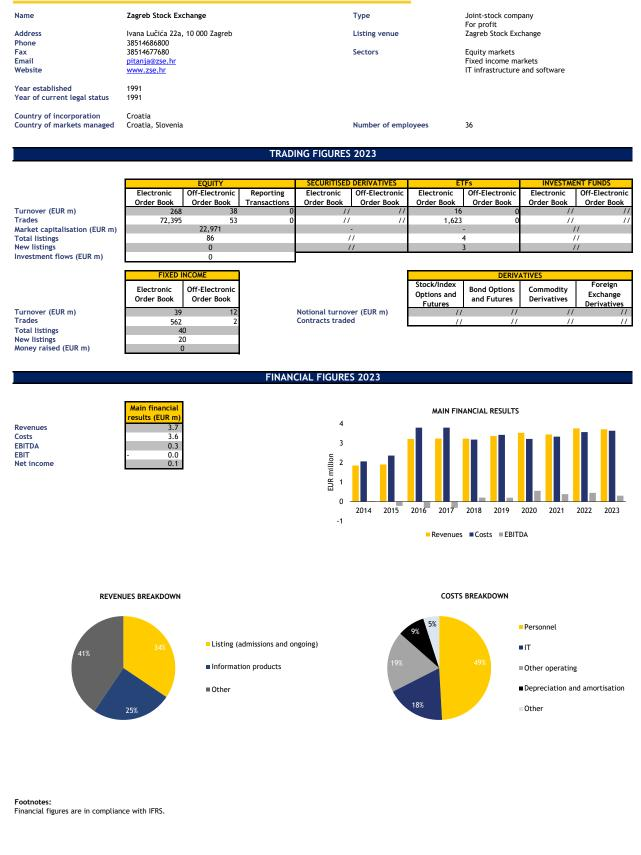
Footnotes:

Revenues Costs EBITDA EBIT Net income

Financial figures are in compliance with IAS/IFRS.




Zagreb Stock Exchange







AFFILIATE MEMBER



Tel Aviv Stock Exchange

Phone 97	Ahuzat Bayit st., Tel Aviv. 72-76-8160651	Listing venue	For profit Tel Aviv Stock Exchange
Phone 97		Listing venue	Tel Aviv Stock Exchange
	72-76-8160651		Tet Att Stock Exchange
Fax 97			
	72-3-5661498	Sectors	Equity markets
Email <u>ni</u>	issan@tase.co.il		Derivatives markets
Website w	/ww.tase.co.il		Fixed income markets
_			CCPs
Year established 19	953		CSDs
Year of current legal status 19	953		IT infrastructure and software
, and the second s			Other
Country of incorporation Is	srael		
	srael	Number of employees	263

TRADING FIGURES 2023

	EQUITY			SECURITISED DERIVATIVES		ETFs		INVESTMENT FUNDS	
	Electronic	Off-Electronic	Reporting	Electronic	Off-Electronic	Electronic	Off-Electronic	Electronic	Off-Electronic
	Order Book	Order Book	Transactions	Order Book	Order Book	Order Book	Order Book	Order Book	Order Book
Turnover (EUR m)	85,878	14,144	0		11	29,700	1,264	1,136	7
Trades	31,363,498	126,391	0	11	//	1,793,922	372	188,208	4
Market capitalisation (EUR m)	UR m) 237,421 537		-		-		1,624		
Total listings			11		482		36		
New listings	4			11		29		0	
Investment flows (EUR m)	1,271								

	FIXED INCOME			
	Electronic Order Book	Off-Electronic Order Book		
Turnover (EUR m)	208,469	30,556		
Trades	14,542,273	11,570		
Total listings	76	54		
New listings	99			
Money raised (EUR m) 38,995		995		

Main financial results (EUR m)

97.8

73.1 38.0 24.7 20.9

Notio	nal turnover	(EUR m)
Contr	acts traded	

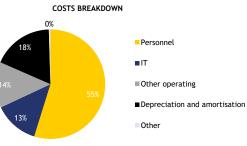
DERIVATIVES					
Stock/Index	Bond Options	Commodity Derivatives	Foreign		
Options and	and Futures		Exchange		
Futures	and rucures		Derivatives		
1,236,781	11	11	83,180		
30,313,562	11	11	8,979,708		

FINANCIAL FIGURES 2023

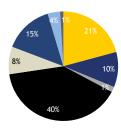








REVENUES BREAKDOWN



- Listing (admissions and ongoing)
- Cash trading
- Derivatives trading
- Clearing
- Custody and banking
- Information products
- IT services
- Other



Revenues

EBIT Net income

Costs EBITDA



ABOUT FESE

The **Federation of European Securities Exchanges** (FESE) represents 36 exchanges in equities, bonds, derivatives and commodities through 17 Full Members and 1 Affiliate Member from 31 countries.

At the end of 2023, FESE members had 6,726 companies listed on their markets, of which 18% companies contributing towards are foreign European integration and providing broad and liquid access to Europe's capital markets. Many of our members also organise specialised markets that allow small and medium-sized companies across Europe to access capital markets; 1,461 companies were listed in these specialised markets/segments in equity, increasing choice for investors and issuers. Through their regulated market and multilateral trading facility operations, FESE members are keen to support the European Commission's objective of creating a competitive and efficient Capital Markets Union.



Federation of European Securities Exchanges Rue Montoyer 25, 1000 Brussels | +(32) 2 551 01 80 | www.fese.eu | info@fese.eu