

## **EUROPEAN EXCHANGE REPORT**

Published in July 2018

Federation of European Securities Exchanges (FESE) Economics and Statistics Committee (ESC)

#### FOREWORD BY FESE PRESIDENT

The **European Exchange Report** is the only direct source of integrated information on Europe's exchange industry.

The Report, compiled by the Federation of European Securities Exchanges (FESE), includes a one-page statement on each member exchange operating regulated market(s) in Europe and outlines:

- **1. Company information** Contacts information, company details, services, employees, etc.
- **2. Trading figures** Comparable securities trading statistics across Europe in line with the FESE Statistics methodology as published on the <u>FESE website</u>.
- **3. Financial figures** Detailed information on revenues, costs and net income including analysis of services offered allowing for easy and transparent comparison of key financial data.

In line with previous years, this information was compiled on the basis of information gathered by the **FESE's Economics and Statistics Committee** in cooperation with the finance and data teams of every member. The FESE Secretariat would like to thank all those that contributed to this study and especially the members of the FESE's Economics and Statistics Committee.

We hope that you will find this information useful.



Deirdre Somers President of the Federation of European Securities Exchanges

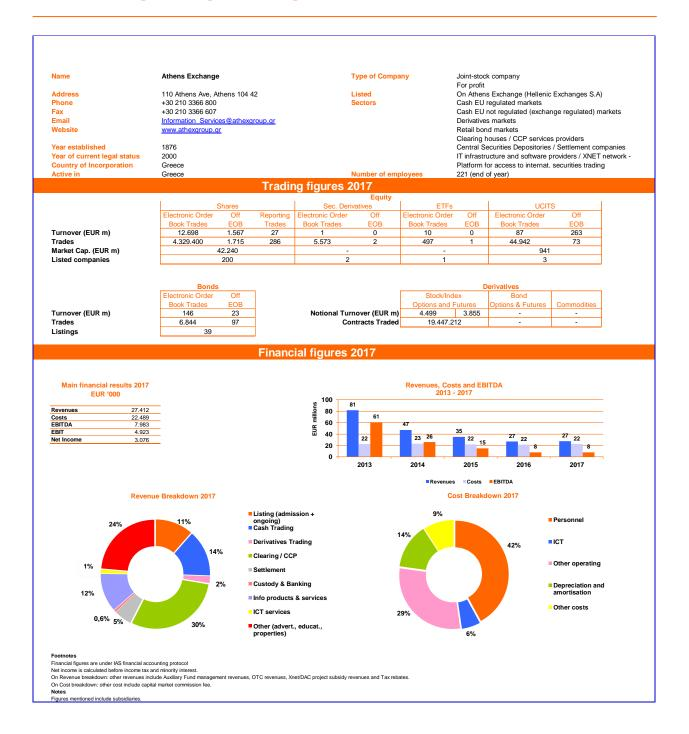
D. Someas.

## **TABLE OF CONTENTS**

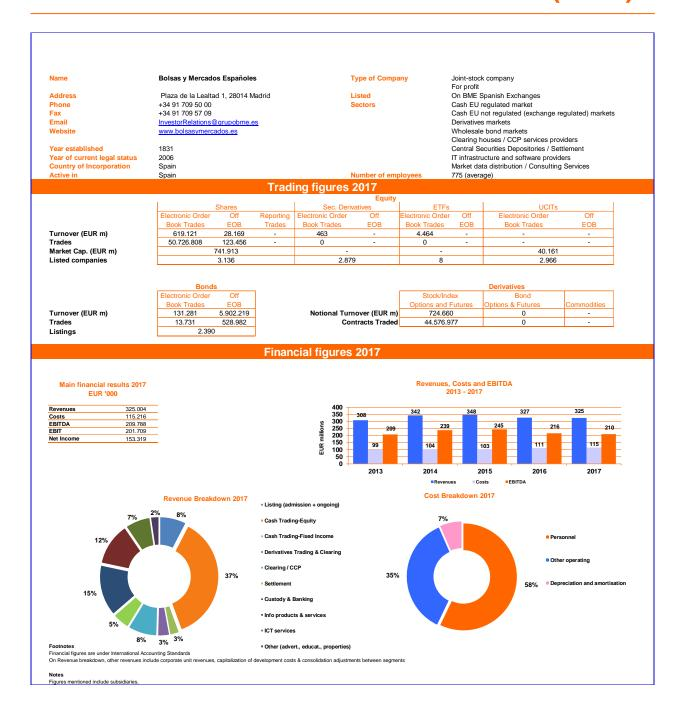
FULL MEMBERS	4
ATHENS EXCHANGE	5
BOLSAS Y MERCADOS ESPAÑOLES (BME)	6
BÖERSE STUTTGART	
BUCHAREST STOCK EXCHANGE	
BUDAPEST STOCK EXCHANGE	
CEESEG - PRAGUE STOCK EXCHANGE	10
CEESEG - VIENNA STOCK EXCHANGE	
CYPRUS STOCK EXCHANGE	12
DEUTSCHE BÖRSE GROUP	
EURONEXT	
ICE FUTURES EUROPE	15
THE IRISH STOCK EXCHANGE	
LONDON METAL EXCHANGE	
LUXEMBOURG STOCK EXCHANGE	18
MALTA STOCK EXCHANGE	19
NASDAQ Group Inc	20
OSLO BØRS	21
SIX GROUP	22
SIX SWISS EXCHANGE	22
WARSAW STOCK EXCHANGE (GPW)	23
AFFILIATE MEMBERS	24
TEL AVIV STOCK EXCHANGE (TASE)	25
Notes on Methodology	26
Contact	

## **FULL MEMBERS**

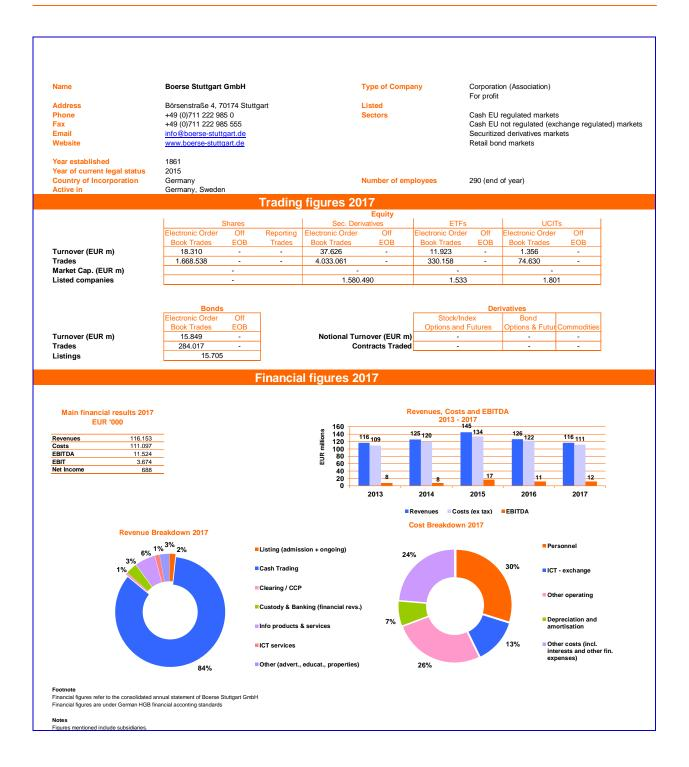
### ATHENS EXCHANGE



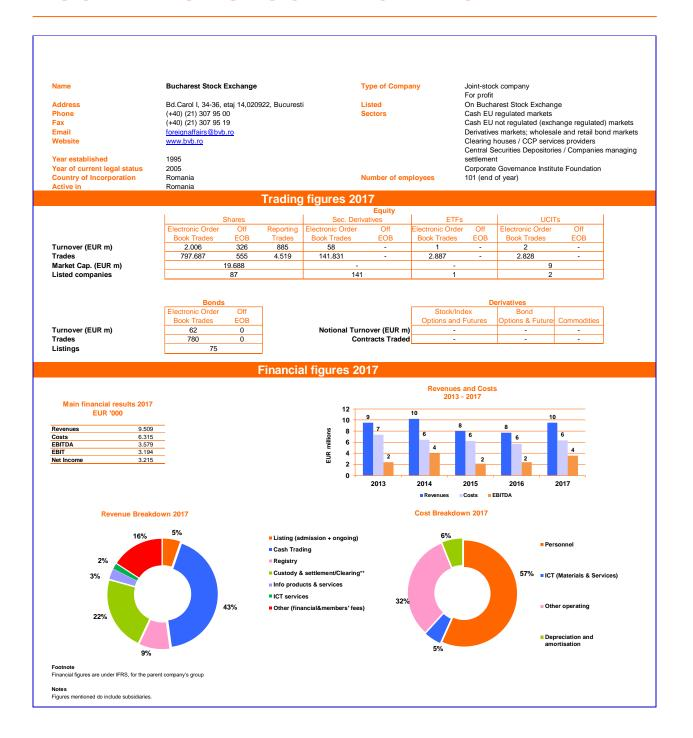
# **BOLSAS Y MERCADOS ESPAÑOLES (BME)**



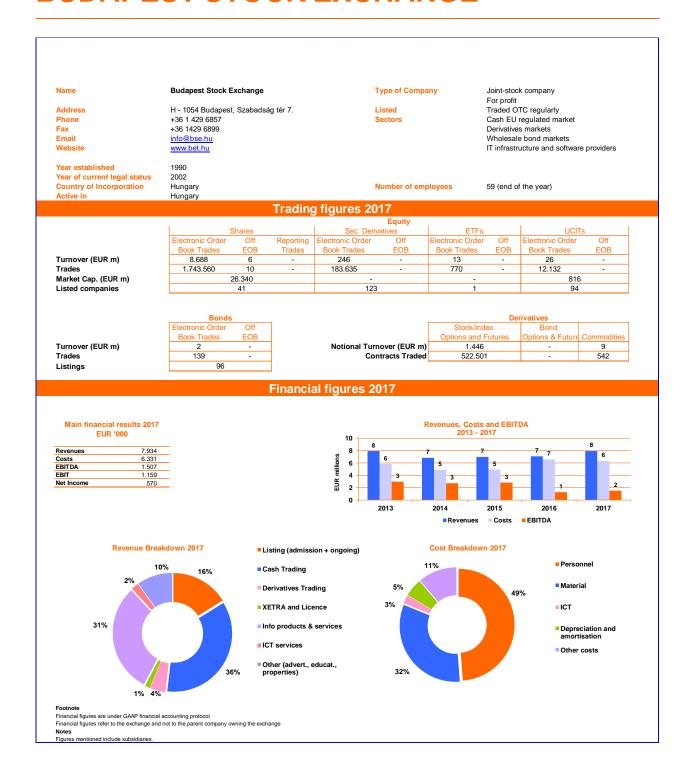
# **BÖERSE STUTTGART**



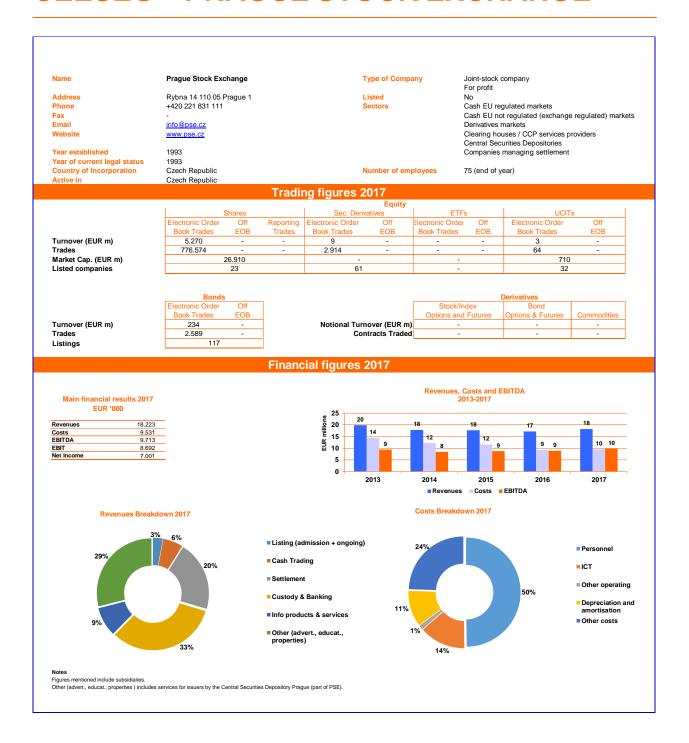
### **BUCHAREST STOCK EXCHANGE**



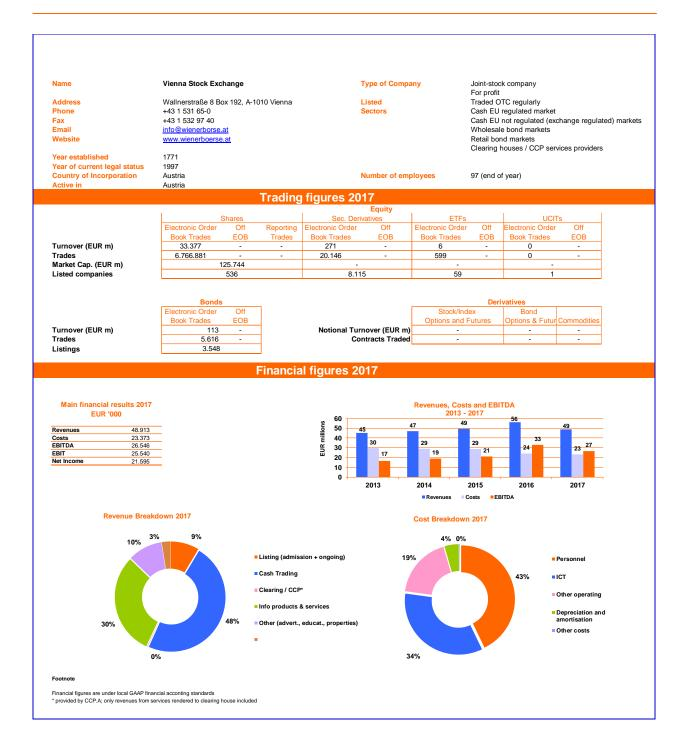
### **BUDAPEST STOCK EXCHANGE**




### **CEESEG – PRAGUE STOCK EXCHANGE**



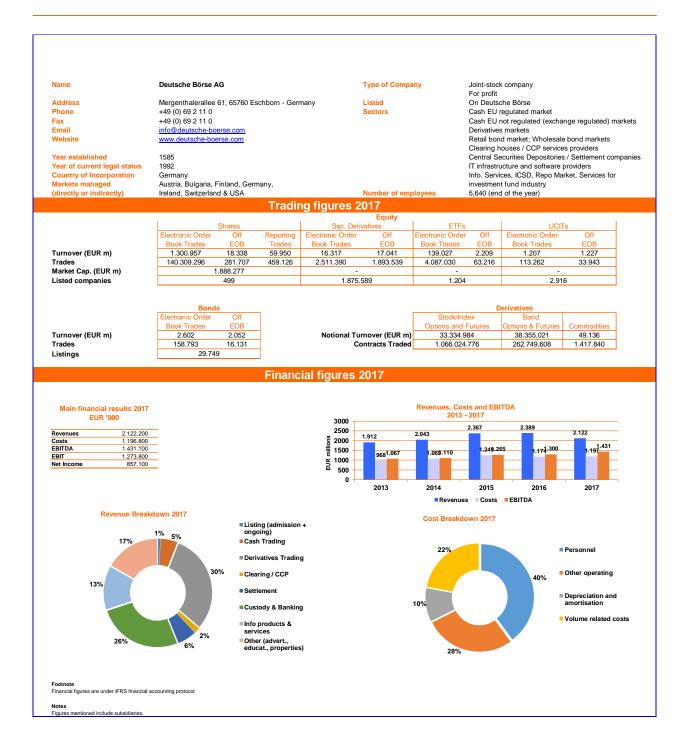
### **CEESEG – VIENNA STOCK EXCHANGE**



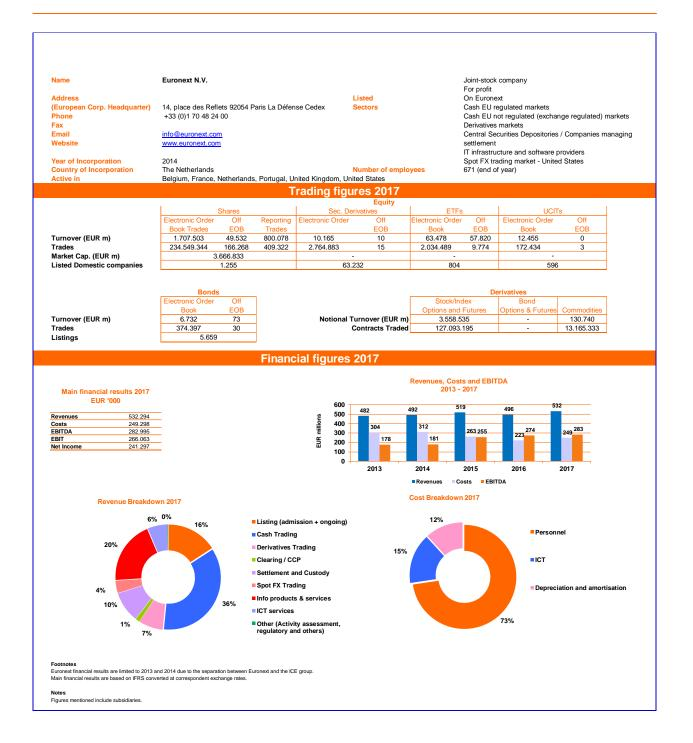
#### CYPRUS STOCK EXCHANGE



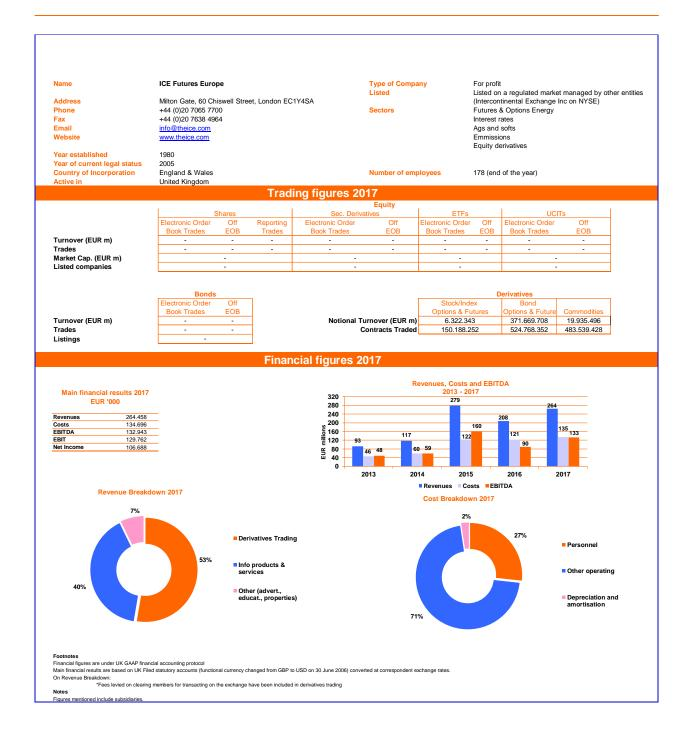
## **DEUTSCHE BÖRSE GROUP**



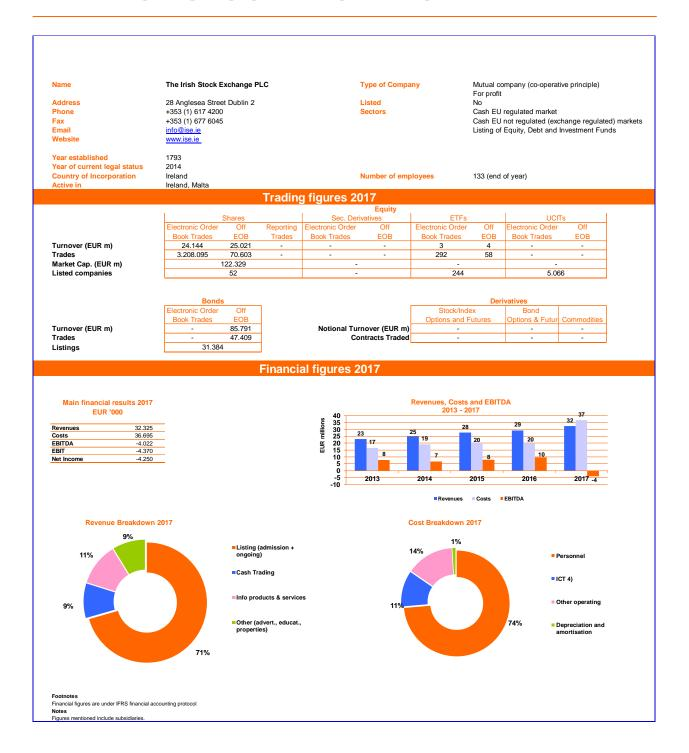
### **EURONEXT**



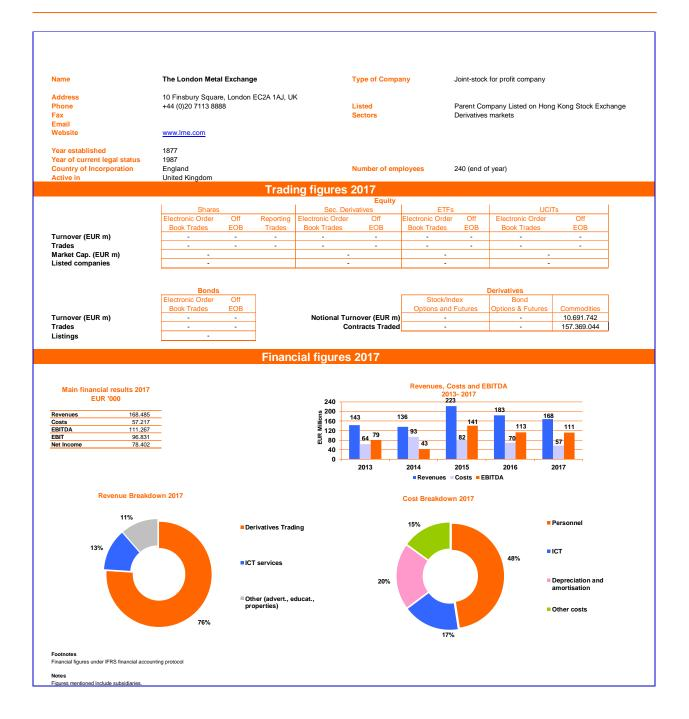
### **ICE FUTURES EUROPE**



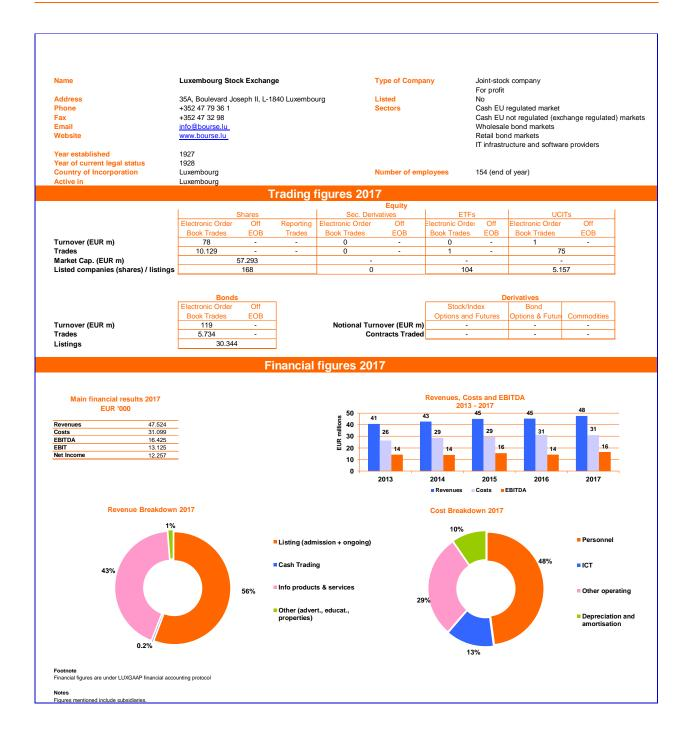
## THE IRISH STOCK EXCHANGE



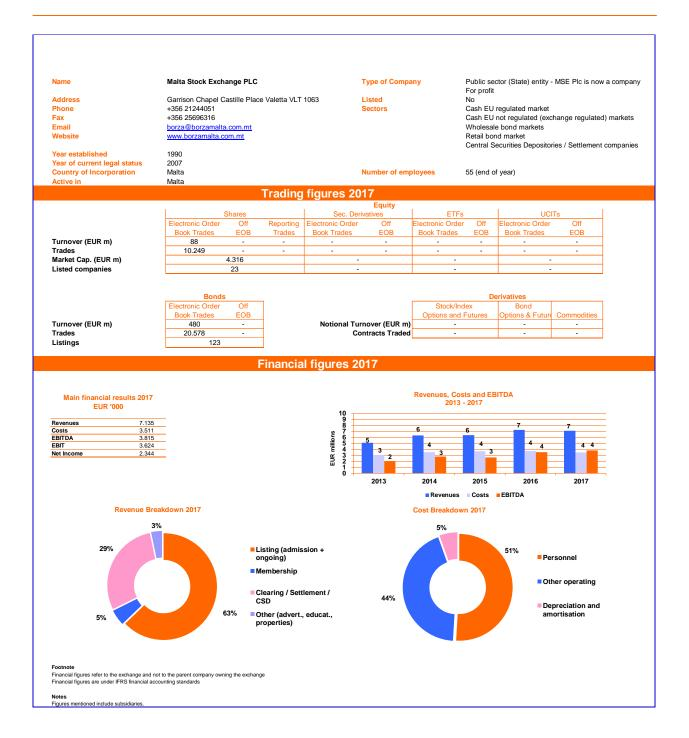
### **LONDON METAL EXCHANGE**




### **LUXEMBOURG STOCK EXCHANGE**



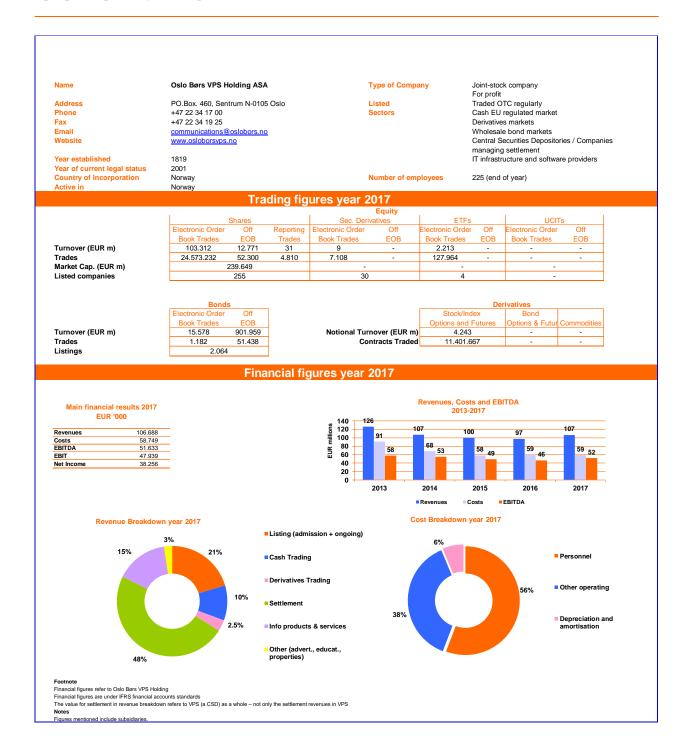
#### **MALTA STOCK EXCHANGE**



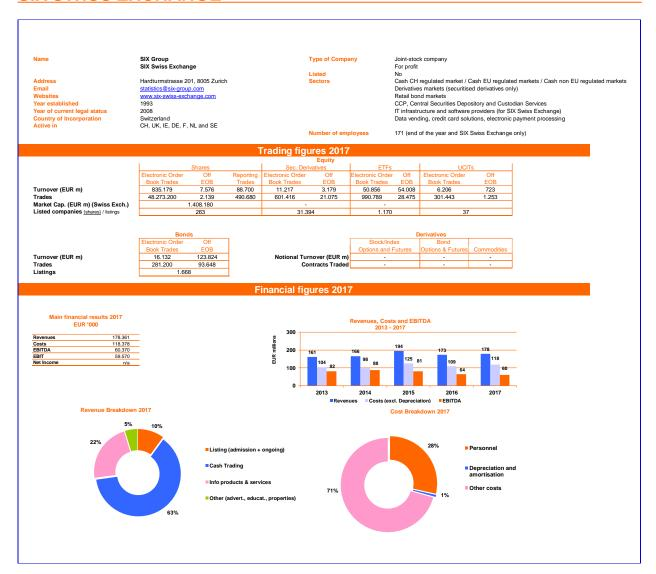
#### NASDAQ GROUP INC.




#### **OSLO BØRS**



#### SIX GROUP SIX SWISS EXCHANGE

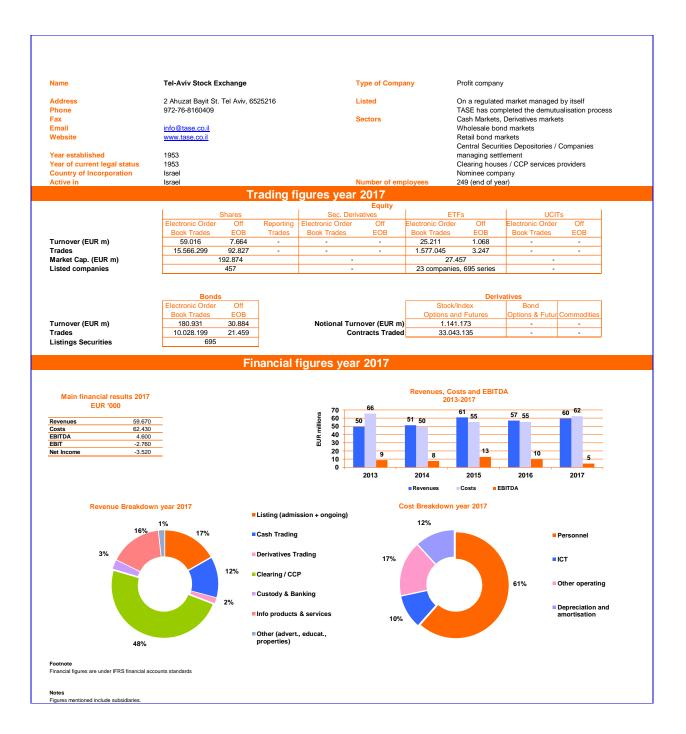


## **WARSAW STOCK EXCHANGE (GPW)**



## **AFFILIATE MEMBERS**

## **TEL AVIV STOCK EXCHANGE (TASE)**



#### NOTES ON METHODOLOGY

#### **Trading figures:**

- Trading statistics follow the **FESE Statistics Methodology**: <a href="http://www.fese.eu/statistics-market-research/fese-statistics-methodology">http://www.fese.eu/statistics-market-research/fese-statistics-methodology</a>.
- **Electronic Order Book Trades** contain all transfers of ownership by way of trades automatically executed through the Exchanges' electronic order book.
- Off Electronic Order Book Trades include all other transfers of ownership by way of trades
  executed away from the electronic order book and involving at least one member /
  intermediary of an Exchange.
- Reporting Trades include trades reported through a Trade Reporting Facility (TRF) when only
  one counterparty provides information on the trade and offers dissemination services at the
  request of the reporting trader. Turnover methodology was reviewed in 2015 (FESE Statistics
  Methodology: <a href="http://www.fese.eu/statistics-market-research/fese-statistics-methodology">http://www.fese.eu/statistics-market-research/fese-statistics-methodology</a>).
- Market Capitalisation (Market Cap.) is the total number of issued shares of the company (including their several classes) multiplied by the respective share price at a given time. The total is the sum of the total market capitalisation of each domestic company admitted to listing included in the Exchange.

The market capitalisation figures include:

- shares of domestic companies
- shares of foreign companies which are exclusively listed on an exchange, i.e. the foreign company is not listed on any other exchange
- common and preferred shares
- shares without voting rights when available
- investment /participation certificates when available

#### The market capitalisation figures exclude:

- collective investment funds
- rights, warrants, convertible instruments
- options, futures
- foreign listed shares other than exclusively listed ones
- companies whose only business goal is to hold shares of other listed companies
- **Turnover** or share trading value is the total number of shares traded multiplied by their respective prices.
- Notional Turnover is an approximate measure of the value of the number of contracts traded
  expressed with reference to the underlying asset, enabling comparison between cash and
  derivatives trading and among different derivatives products. It is computed as the number of
  contracts traded multiplied by the assets underlying amount and value.
- All trading figures (value and number of transactions) are single counted in order to ensure data comparability.

#### General information and financial figures according to:

- Figures mentioned include subsidiaries.
- EBIT Earnings before Interest and Taxes.
- **EBITDA** Earnings before Interest, Taxes, Depreciation and Amortisation.
- ICT Information and Communication Technologies

#### Information sources

- Trading figures for year 2017 are taken from the FESE Statistics Database: http://www.fese.eu/statistics-market-research/historical-data.
- General information and financial figures for year 2017 are provided by FESE members.

### **CONTACT**

#### **FESE Secretariat**

Sara Baldi

Senior Policy Adviser Tel: +32 2 551 01 86 Email: baldi@fese.eu